FLYING 汎翊國際有限公司 Www.flying1688.com

F-TOS-F5121DcW-N-HF

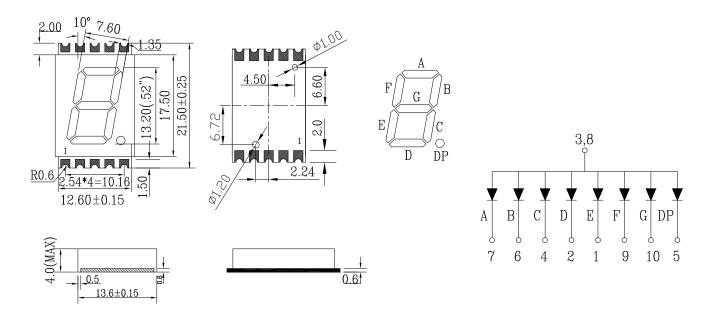
Single Digit Display LED

Part Number	(Chip	Face	Segment Color	
	Material	Source Color	Color		
F-TOS-F5121DcW-N-HF	InGaN	White	Gray	White	

Features

- (0.52")13.20mm digit height
- · Common anode
- · I.C. compatible
- Low power consumption
- · RoHS compliant
- Moisture sensitivity level:4

Package Dimensions & Internal Circuit Diagram



Notes:

- 1. All dimensions are in millimeters, tolerance: ±0.25; Angle: ±0.1° unless otherwise noted.
- 2. Specifications are subject to change without notice.

REV.: A-1 Prepared by ZG.YANG (23943) Released Date: 2021/12/30 Doc No : GD1810033 Page 1/5

FLYING ny 國際有限公司 Www.flying1688.com

Absolute Maximum Rating @ Ta=25°C

Parameter	Maximum Rating	Unit	
Peak Forward Current (1/10 Duty Cycle, 0.1ms Pulse Width)	80	mA	
Power Dissipation	105	mW	
Continuous Forward Current	20	mA	
Recommend Operating Current	12	mA	
Reverse Voltage	5	V	
Operating Temperature Range	-25°C to +85°C		
Storage Temperature Range	-30°C to +85°C		
Lead-Free Solder Temperature	250°C for 10 Sec		

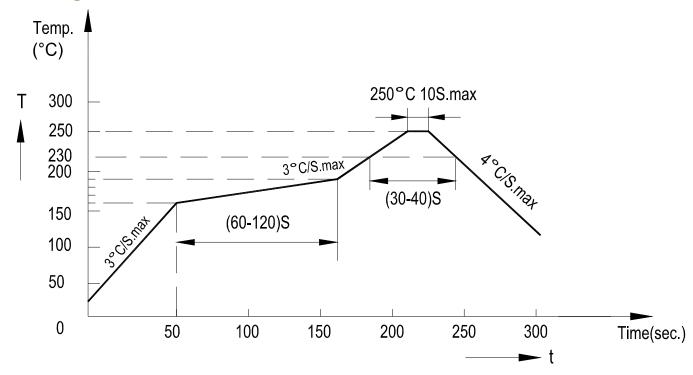
Electrical / Optical Characteristic @ Ta=25°C

Parameter	Symbol	Min.	Тур.	Max.	Unit	Test Condition	Grade
Chromaticity Coordinates	Х		0.325			I _F =20mA	
Chromaticity Coordinates	Y		0.357			I _F =20mA	
Forward Voltage Per Dice	V _F		3.2	3.5	V	I _F =20mA	
Reverse Current Per Dice	I _R			20	μA	V _R =10V	
Luminous Intensity Matching Rate	lv-m			2.0:1		I _F =20mA	

REV.: A-1 Prepared by ZG.YANG (23943) Released Date: 2021/12/30 Doc No : GD1810033 Page 2/5

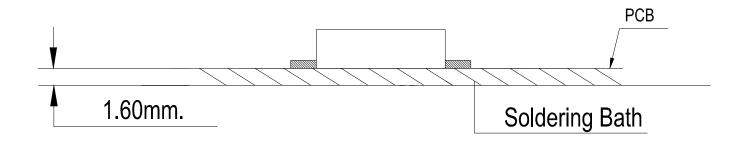
FLYING ny 國際有限公司 Www.flying1688.com

Soldering Profile



Number of reflow process shall be 2 times or less

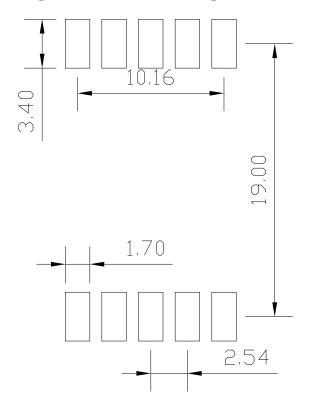
- 1. Manual soldering temperature: Max 320°C for 3 Sec.
- 2. Can be second manual soldering, but must be cooling before second manual soldering, In order to guarantee the soldered area is to be smoothly covered with soldering, can delay the soldering time, but not to exceed 20s every pad, because if that, the pad will be damaged.
- 3. The minimum distance of display seating plan to soldering bath is 1.6mm.
- 4. Don't cause stress to the epoxy resin while it is exposed to high temperature.



REV.: A-1 Prepared by ZG.YANG (23943) Released Date: 2021/12/30 Doc No : GD1810033 Page 3/5

FLYING 汎翊國際有限公司 Www.flying1688.com

Recommended Soldering Pattern and Storage Condition



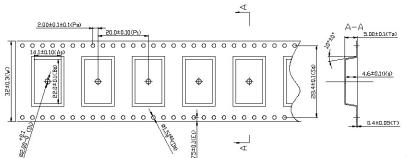
- 1. This part is a moisture sensitive device, According to JEDEC level 4.
- 2. The storage condition of packed: ≤40° / 90%RH, 12 months or ≤ 10%RH.
- 3. The storage condition of unpacked: $\leq 30^{\circ}$ / 60%RH, 72 Hrs or \leq 10%RH.

This part can endure ultrasonic cleaning, the solvent hydrocarbon is suitable but isopropyl-alcohol base is not.

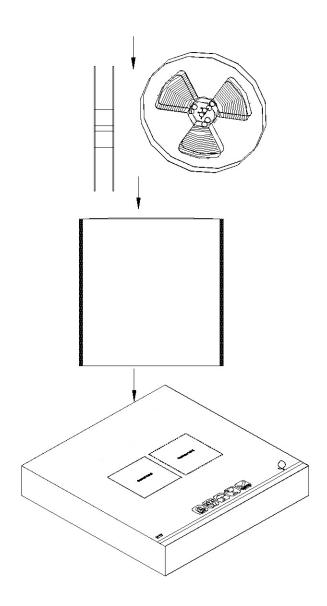
REV.: A-1 Prepared by ZG.YANG (23943) Released Date: 2021/12/30 Doc No : GD1810033 Page 4/5

FLYING 汎翊國際有限公司 Www.flying1688.com

Package Description



700 Pcs/ Roll



700 Pcs/ Box

REV.: A-1 Prepared by ZG.YANG (23943) Released Date: 2021/12/30 Doc No : GD1810033 Page 5/5